ANNUAL STATE OF RESEARCH/2025



Federal/State Headwinds

Welcome to the State of Research Report~

"The start of calendar year 2025 has been challenging for our research enterprise. As seen in this report, UC's research enterprise has thrived over the past decade. We are resilient, innovative, and capable of navigating these changes together. This is a moment of change, but it is also an opportunity—to come together, adapt, and reaffirm our commitment to research excellence.

- As a reminder, the President's Office has an FAQ site for SB1 on UC's <u>Government</u> <u>Relations</u> site.
- In addition, the Office of Research has recent updates, links for more information, and copies of policy documents available on <u>Bearcats Landing</u> (requires 6+2).

This situation continues to evolve, and senior leadership deeply appreciates your resilience and commitment as we navigate it together. "

ives

nere

Sincerely, Pat Limbach, Ph.D. Vice President for Research







NATIONAL PROMINENCE

UC is recognized as a Top 25 Public Research University



RESEARCH WITH IMPACT

UC is recognized as leading in research that improves people's lives

lives here

Then & Now: Strong growth in Sponsored Research

FY2017

\$0.85-B Total Proposals

1,485 Proposals Submitted

\$156.1-M Total Awards (SRS) **939** Awards Received

566 Investigators

\$296.3-M Research Holdings

\$455.2-M Research Expenditures*

#37 HERD Public Ranking*

FY2024

\$1.43-B Total Proposals

1,906 Proposals Submitted

\$323.1-M Total Awards (SRS)

1,210 Awards Received

732 Investigators

\$470.6-M Research Holdings

\$739.9-M Research Expenditures*

#31 HERD Public Ranking (FY23)*

next lives

* Includes UC and affiliates

FY24 Sponsored Research Activities - Details



Fiscal Year	Col	llege		Department	1	Name		Sponsor	
2024	▼ (A	11)	•	(AII)	•	(All)	•	(AII)	•
				ΑCTIVITY Τ	YPE				7 لا
	Research			Other or Public Service			Instruction		
FY 2024	\$291.3M			\$22.0M			\$9.9M		
FY 2023	\$262.5M			\$39.8M			\$11.7M		
FY 2022	\$219.4M			\$40.0M			\$9.7M		
Activity Type	# of Awards	FY 2024 Amount	% Chan	ge #ofAwards	FY 2023 Amount	% Change	# of Awards	FY 2022 Amount	% Chang
Research	1,061	\$291,326,399	11.0	972	\$262,497,732	19.7%	914	\$219,368,875	
Instruction	39	\$9,872,703	-15.6	3% 38	\$11,693,388	21.0%	36	\$9,663,899	
Other or Publi	110	\$21,976,470	-44.8	3% 112	\$39,831,702	-0.5%	111	\$40,049,616	
Grand Total	1,210	\$323,175,572	2.9	1 122	\$314,022,822	16.7%	1 061	\$269,082,390	

			FUN	DING SO	URCE				7 لا	
	Federal		Industry	Oh	Ohio, State of \$14.1M \$9.0M		Other, Non-Profit \$15.6M \$12.5M		Local Government	
FY 2024	\$218.4M		\$75.0M	1					\$64.6K \$76.7K	
FY 2023 \$21		3.5M	\$79.0	M \$9.0						
FY 2022	\$202	.4M	\$26.7M		\$28.3M		\$11.6M	\$10.0K		
	FY 2024			FY 2023			FY 2022			
Funding Source	# of Awards	Amour	nt % Change	# of Awards	Amount	% Change	# of Awards	Amount	% Chang	
Federal	829	\$218,393,16	4 2.3%	806	\$213,459,423	5.4%	787	\$202,445,353		
Industry	208	\$74,995,76	0 -5.1%	170	\$79,015,540	195.4%	107	\$26,745,596		
Local Governm	2	\$64,60	5 -15.8%	2	\$76,683	665.8%	1	\$10,013		
Ohio, State of	28	\$14,087,10	0 56.3%	29	\$9,010,414	-68.1%	38	\$28,278,955		
Other, Non-Pr	143	\$15,634,94	3 25.5%	115	\$12,460,762	7.4%	128	\$11,602,473		
Grand Total	1,210	\$323,175,57	2 2.9%	1,122	\$314,022,822	16.7%	1,061	\$269,082,390		



* Excludes Student Aid

FY24 Sponsored Research Activities - Report



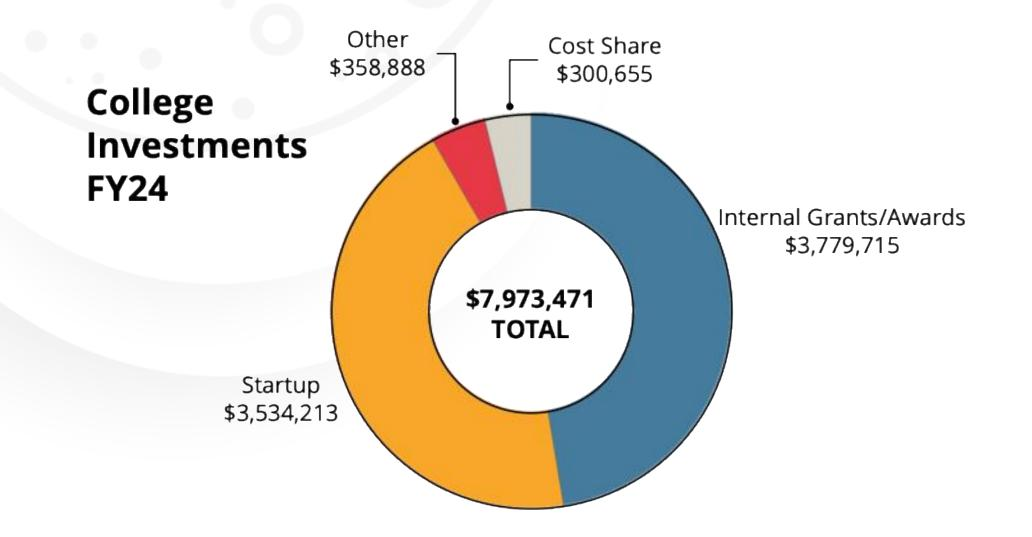
The State of Research 2024: UC Research Enterprise Reaches New Heights

More... <u>UC News article</u> <u>Office of Research Press Release</u>



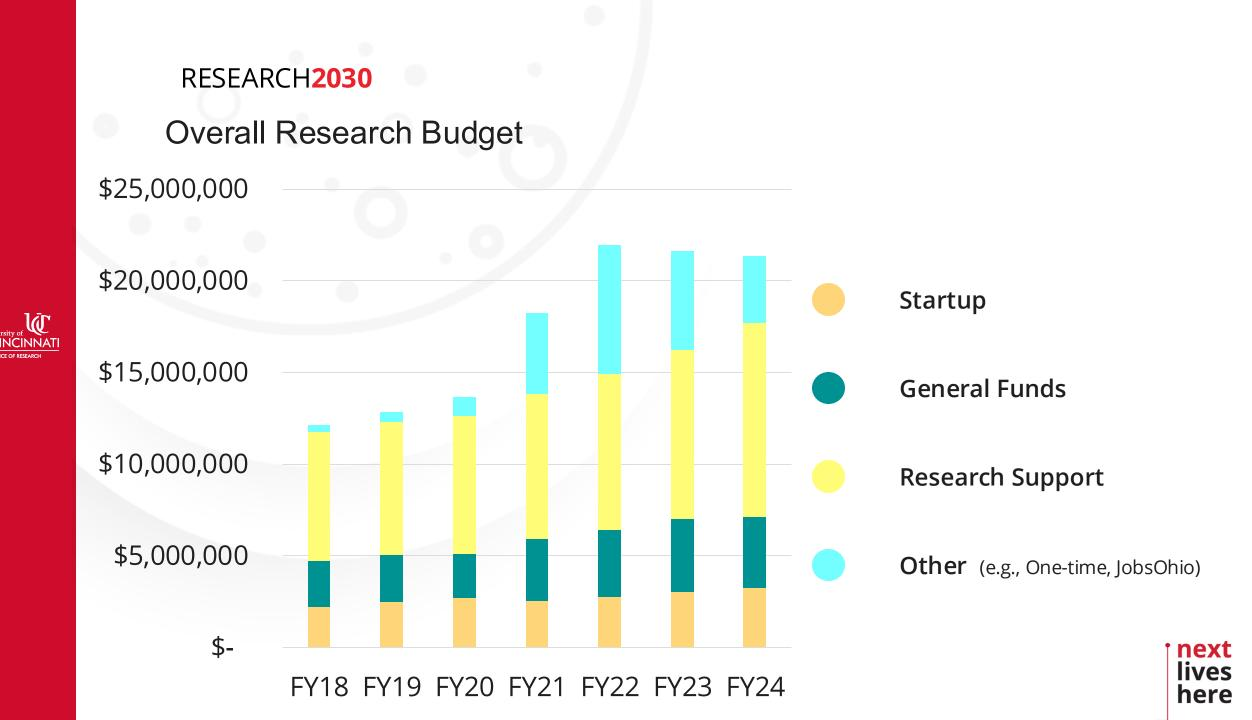
lives here

On-going investments in our colleges



next lives here





Strategic Investments/Programs of Excellence

Digital Futures

Classified Research Program

<u>Faculty Retention,</u> <u>Advancement, & Mentorship</u> <u>Evaluation (FRAME) Program</u>

Society & Culture: Nationally Competitive Awards and Research Fellows International Collaboration Programs: Student and Faculty Awards

ASTRO – The Armstrong Institute for Space, Technology, and Research

> next lives

here

<u>The NanoBiosciences</u> <u>Institute</u>



Select Links to Learn More

Operational Enhancements: Improving the Research Experience & Reducing Researcher Burden

Tools & Platforms

Dimensions/Elements

<u>Figshare</u>

OAR Upgrade

Kuali Service Desk

Offices/Organizations

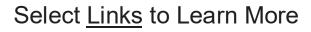
Cooperative Grants Office

<u>UCRI dba "Research</u> <u>Contracting Group @UC"</u>

> next lives

here

Laboratory Safety Council



Congratulations UC & Thanks to All

- College AORs/Grant Offices
- ADR Group
- Research2030 & Digital Futures Consultants
- University Research Council (URC) Faculty Chairs
- Faculty Senate Research & Scholarship Committee
- Fellows of the Graduate School
- Office of Research Staff & Leadership
- UC Board of Trustees
- Executive Working Group/Direct Reports/Cabinet
- Council of Deans





LEARN MORE AT: research.uc.edu ucurbanfutures.com

